



1.000 LITRE SITE TOW DIESEL BOWSER



LOCKABLE FUEL DISPENSING CABINET WITH FOLD DOWN DOOR



REINFORCED GALVANISED TUBULAR STEEL CHASSIS FOR EXTRA STRENGTH AND DURABILITY



FLOTATION TYRES FOR ROUGH TERRAIN



HEAVY DUTY AXLES. WHEELS AND TYRES



HEAVY DUTY TOWING HITCH

OVERVIEW

Our range of market-leading site tow bowsers combine safe and secure fuel storage with a super-strong, water-resistant cylindrical design and great on-site mobility. Both their inner and outer tanks are constructed from steel throughout, complete with 110% bund capacity in accordance with current environmental regulations. Each Fuel Proof site tow diesel bowser features flotation tyres for off-road use, along with a reinforced, galvanised tubular steel chassis, providing extreme structural strength and durability. Available with a wide range of fuel dispensing options to match your needs on-site.

KEY FEATURES

- The toughest site-towable bowsers on the market
- Fully compliant with current environmental regulations
- All-steel cylindrical construction for unrivalled strength and durability
- Reinforced, heavy duty galvanised tubular steel chassis
- Tough site specification with superior off-road running gear
- Baffled inner tank for increased stability during transit
- 10-year tank warranty for peace of mind

PRODUCT CODES

CAPACITY		U.N. APPROVED	CODE
1,000 LITRE	(220 GALLON)	\checkmark	0410
2,000 LITRE	(440 GALLON)	\checkmark	0420
2,500 LITRE	(550 GALLON)	\checkmark	0430

TECHNICAL DETAILS

CAPACITY	LENGTH (MM)	WIDTH (MM)	HEIGHT (MM)	EMPTY WEIGHT (KG)	FULL WEIGHT (KG)	MAX. HOSE Length (M)	CABINET DEPTH (MM)	STEEL THICKNESS Inner Tank (MM)	STEEL THICKNESS OUTER TANK (MM)
1,000 LITRE (220 GALLON)	3,148	1,779	1,675	737	1,598	6*	470	3	3
2,000 LITRE (440 GALLON)	3,693	1,879	1,886	1,040	2,743	6*	470	3	4
2,500 LITRE (550 GALLON)	3,918	2,002	1,933	1,167	3,301	12	650	3	4

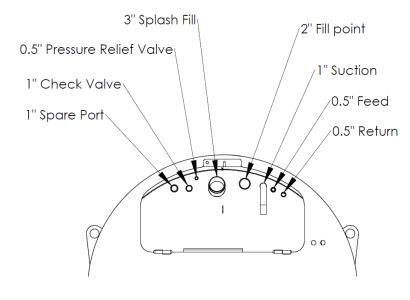
^{*} Extended cabinet option is available if longer hose length is required







INNER TANK CONNECTIONS



STANDARD COLOUR:



FUEL DISPENSING PACKAGES

HAND PUMP OPTIONS

PACKAGE CODE	PUMP	FLOW METER	HOSE	TRIGGER	FILTER	
FS010						
	GPI HP-100 HAND PUMP 2000-040		4M X ¾" DIESEL HOSE 2400-290	MANUAL TRIGGER 2100-080	PARTICLE FILTER 2300-020	
FS020		R-Flows				
	GPI HP-100 HAND PUMP 2000-040	3 DIGIT FLOW METER 2200-040	4M X ¾" DIESEL HOSE 2400-290	MANUAL TRIGGER 2100-080	PARTICLE FILTER 2300-020	

FUEL DISPENSING PACKAGES 12V PUMP OPTIONS

SITE TOW DIESEL BOWSERS - 1000 TO 2500 LITRES THE TOUGHEST SITE TOW BOWSERS ON THE MARKET

PACKAGE CODE	PUMP	FLOW METER	HOSE	TRIGGER	FILTER	BATTERY AND CARRIER
FS050						
	12/24V 50L/MIN PUMP 2001-500		4M X ¾" DIESEL HOSE 2400-290	AUTO SHUT-OFF TRIGGER 2150-100	PARTICLE FILTER 2300-020	
FS060		S. C. LOAS		The state of the s		
	12/24V 50L/MIN PUMP 2001-500	3 DIGIT FLOW METER 2200-040	4M X ¾" DIESEL HOSE 2400-290	AUTO SHUT-OFF TRIGGER 2150-100	PARTICLE FILTER 2300-020	
FS070						Na oria KAS
	12/24V 50L/MIN PUMP 2001-500		4M X ¾" DIESEL HOSE 2400-290	AUTO SHUT-OFF TRIGGER 2150-100	PARTICLE FILTER 2300-020	12V BATTERY / CARRIER 2550-040
FS080		R.Flows				The omarkas
	12/24V 50L/MIN PUMP 2001-500	3 DIGIT FLOW METER 2200-040	4M X ¾" DIESEL HOSE 2400-290	AUTO SHUT-OFF TRIGGER 2150-100	PARTICLE FILTER 2300-020	12V BATTERY / CARRIER 2550-040

FUEL DISPENSING PACKAGES

12V ELECTRIC PUMP OPTIONS

PACKAGE CODE	PUMP	FLOW METER	HOSE	TRIGGER	FILTER	BATTERY AND CARRIER
FS 130					CHAIN	
	12V 85 LITRE/MIN PUMP 2010-100		4M X 1" DIESEL HOSE 2400-295	HIGH FLOW AUTO TRIGGER 2150-122	HIGH FLOW PARTICLE FILTER 2300-380	
FS 140		R-Flow 3			CHAIN	
	12V 85 LITRE/MIN PUMP 2010-100	3 DIGIT FLOW METER 2200-040	4M X 1" DIESEL HOSE 2400-295	HIGH FLOW AUTO TRIGGER 2150-122	HIGH FLOW PARTICLE FILTER 2300-380	
FS 150					OH .	Un ona MAS
	12V 85 LITRE/MIN PUMP 2010-100		4M X 1" DIESEL HOSE 2400-295	HIGH FLOW AUTO TRIGGER 2150-122	HIGH FLOW PARTICLE FILTER 2300-380	12V BATTERY / CARRIER 2550-040
FS 160		S-Flow3			CH .	USE OFFICIAL STATE OF THE STATE
	12V 85 LITRE/MIN PUMP 2010-100	3 DIGIT FLOW METER 2200-040	4M X 1" DIESEL HOSE 2400-295	HIGH FLOW AUTO TRIGGER 2150-122	HIGH FLOW PARTICLE FILTER 2300-380	12V BATTERY / CARRIER 2550-040

FUEL DISPENSING PACKAGES 230V ELECTRIC PUMP OPTIONS

SITE TOW DIESEL BOWSERS - 1000 TO 2500 LITRES THE TOUGHEST SITE TOW BOWSERS ON THE MARKET

PACKAGE CODE	PUMP	FLOW METER	HOSE	TRIGGER	FILTER	
FS250						
	72L/MIN 230V PUMP 2020-080		4M X 1" DIESEL HOSE 2400-295	AUTO SHUT-OFF TRIGGER 2150-100	PARTICLE FILTER 2300-020	
FS260	(O)	Stelons Stelons		The state of the s		
	72L/MIN 230V PUMP 2020-080	3 DIGIT FLOW METER 2200-040	4M X 1" DIESEL HOSE 2400-295	AUTO SHUT-OFF TRIGGER 2150-100	PARTICLE FILTER 2300-020	

FUEL DISPENSING PACKAGES

PETROL ENGINED PUMP OPTIONS

PACKAGE CODE	PUMP	FLOW METER	HOSE	TRIGGER	FILTER	
FS340		R-Flow3			CH III	
	PETROL ENGINED PUMP 2030-020	3 DIGIT FLOW METER 2200-040	4M X 1" DIESEL HOSE 2400-295	HIGH FLOW AUTO TRIGGER 2150-122	HIGH FLOW PARTICLE FILTER 2300-380	
FS350					CHA!	
	PETROL ENGINED PUMP 2030-020		4M X 1" DIESEL HOSE 2400-295	HIGH FLOW AUTO TRIGGER 2150-122	HIGH FLOW PARTICLE FILTER 2300-380	

OPTIONAL EQUIPMENT WATER FILTER / SOLAR PANEL / MUDGUARDS / WHEEL CHOCKS

SITE TOW DIESEL BOWSERS - 1000 TO 2500 LITRES THE TOUGHEST SITE TOW BOWSERS ON THE MARKET

PACKAGE CODE	FILTER	
TO BE FITTED IN ADDITION TO PARTICLE FILTER		
	2 MICRON WATER BLOCKING FILTER + FILTER HEAD 2300-375 / 2300-383	
ITEM CODE	OPTIONAL EQUIPMENT	
2560-102		
	20W 12V SOLAR PANEL C/W CHARGE CONTROLLER and mounting bracket	
SITEMUD		
	MUDGUARDS (2,500L SITE TOW ONLY)	
3700-270 + 3700-271		
	2 X TRIPUS WHEEL CHOCKS WITH HOLDERS	

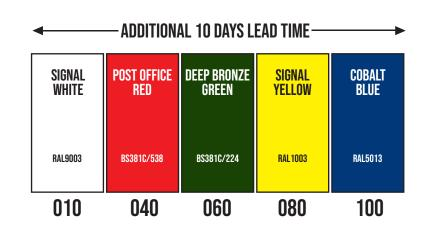


ITEM	CODE
EXTENDED CABINET ON FUELSTORES	5100-100
SPLIT COMPARTMENT ON FUELSTORES	5101-100

COLOUR OPTIONS

FUELCUBES
GENERATOR TANKS
FUELSTORES
HIGHWAY BOWSERS
SITE BOWSERS



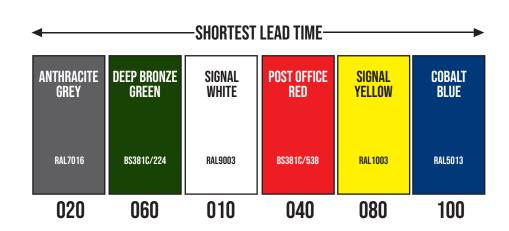




500 £100 charge per unitCustomer must
provide RAL code

ADDITIONAL 14 DAYS

BULK TANKS





FUEL Proof

FUEL PROOF LTD MIDDLETON BUSINESS PARK MIDDLETON ROAD HEYSHAM LANCASHIRE

LA3 3FH

TEL: +44 (0) 1524 850685 WEB: WWW.FUELPROOF.CO.UK EMAIL: SALES@FUELPROOF.CO.UK